



THERMODYNAMIC STEAM TRAPS DT40R

DESCRIPTION

The ADCA DT40R thermodynamic disc steam traps are compact and lightweight-easy to install traps, excellent for high pressure systems, including steam tracing applications.

The insulation cover ensures a consistent operation and makes it particularly suitable for those applications where the weather conditions, such as rain and wind, may affect the normal operation. These traps have only one moving part and offer a wide operating range, without adjustment.

MAIN FEATURES

Intermittent discharge.

Integral bimetallic air vent to avoid air blockage.

Complete with insulation cover to reduce heat and efficiency losses. Operates with superheated steam.

The seat and disc can be easily replaced in field without removing the trap from the line.

Hardened seat and disk with duly lapped surface for longer service life. Unaffected by water hammer and vibrations.

Built-in easy-to-clean strainer.

USE: Saturated and superheated steam.

AVAILABLE MODELS: DT40R – stainless steel.

SIZES: 3/8" to 1"; DN 10 to DN 25.

- CONNECTIONS: Female threaded ISO 7 Rp or NPT. Flanged EN 1092-1 PN 40. Flanged ASME B16.5 Class 150 or 300. Socket weld (SW) ASME B16.11. Butt weld (BW) ASME B16.25 on request.
- INSTALLATION: Horizontal or vertical installation. See IMI – Installation and maintenance instructions.

CE MARKING – GROUP 2 (PED – European Directive)						
PN 63	Category					
3/8" to 1" – DN 10 to 25 SEP						

BODY LIMITING CONDITIONS							
FLANGED CLASS 150 **	FLANGED CLASS 300 **	FLANGED PN 40 *	THREADED / SW / BW *	RELATED TEMPERATURE			
ALLOWABLE PRESSURE	ALLOWABLE PRESSURE	ALLOWABLE PRESSURE	ALLOWABLE PRESSURE				
15,3 bar	39,9 bar	40 bar	63 bar	50 °C			
13,3 bar	34,4 bar	37,9 bar	57,3 bar	100 °C			
11,1 bar	28,8 bar	31,8 bar	47,1 bar	200 °C			
9,7 bar	25,2 bar	27,6 bar	40,5 bar	300 °C			

PMO – Maximum operating pressure: 40 bar; TMO – Maximum operating temperature: 300 °C. * According to EN 1092-1:2018; ** According to EN 1759-1:2004.

Body limiting conditions PN 63 or below, depending on the type of connection adopted.





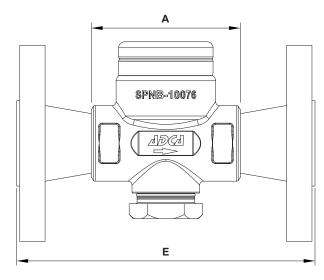
^{IB-10076}

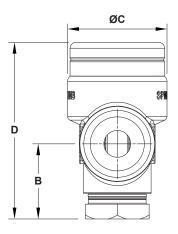
NACI



	FLOW RATE CAPACITY (kg/h)													
MODEL	0175	DIFFERENTIAL PRESSURE (bar)												
MODEL	MODEL SIZE	1,5	3	5	7	9	12	15	18	21	24	30	35	40
DT40R (Hot)	3/8" to 1" DN 10 to 25	70	100	130	175	190	200	225	240	250	270	290	300	310
DT40R (Cold)	3/8" to 1" DN 10 to 25	170	230	300	335	390	435	485	520	575	600	645	695	740

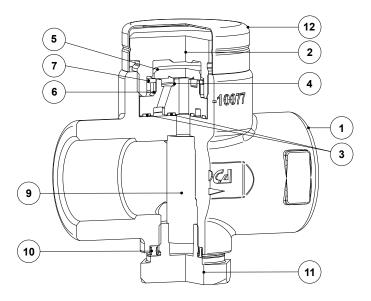
Minimum operating pressure: 1,5 bar; Maximum operating backpressure: 80% of upstream pressure.





DIMENSIONS (mm)											
	THREADED / SW					PN 40		CLASS 150		CLASS 300	
SIZE	Α	В	ØC	D	WEIGHT (kg)	Е	WEIGHT (kg)	Е	WEIGHT (kg)	E	WEIGHT (kg)
3/8" and 1/2" DN 10 and 15	75	38	50	89	1,1	150	2,5	150	2,2	150	2,6
3/4"– DN 20	75	38	50	89	1,1	150	3	150	2,6	150	3,6
1" – DN 25	90	41	50	98	1,3	160	3,7	160	3,4	160	4,9

	MATERIALS								
POS. Nº	DESIGNATION	MATERIAL							
1	Body	A351 CF8 / 1.4308							
2	Cover	AISI 304 / 1.4301; AISI 303 / 1.4305							
3	* Gasket	Stainless steel / Graphite							
4	* Seat	Hardened stainless steel							
5	* Valve disc	Hardened stainless steel							
6	* Bimetal ring	Bimetal							
7	* Washer support	AISI 304 / 1.4301							
9	* Strainer screen	AISI 304 / 1.4301							
10	* Gasket	Stainless steel / Graphite							
11	Plug	AISI 304 / 1.4301; AISI 303 / 1.4305							
12	Insulation cover	AISI 304 / 1.4301							



* Available spare parts.

VALSTEAM ДДСД