



BLOWDOWN / DEPRESSURIZATION AND VENT VALVES BDV - BDVL - HVV - AFZ

DESCRIPTION

The BDV, AFZ and HVV vent valves are designed to drain (blowdown) or vent (depressurize) pipework, steam traps, valves and others.

USE: BDV – Blowdown valves – Manual discharge

of strainer screen contents and generally to be used as a drain and/or depressurization valve.

BDVL – Same as above, but also allows the discharge to be connected to a safe location.

HVV – Hand, vent, valves – Venting, of float

HVV – Hand vent valves – Venting of float traps and generally to be used as a vent or depressurization valve.

AFZ – Anti-freeze device – Automatic discharge of condensate from steam traps, valves, pipelines and others, to prevent the condensate

from freezing.

AVAILABLE

MODELS: BDV, BDVL, AFZ, HVV.

SIZES: 3/8" and M22.

CONNECTIONS: NPT-M.

ISO 228.

Metric fine pitch.

LIMITING CONDITIONS	
Body design conditions	PN100
TMO – Maximum operating temperature	400 °C
PMO – Maximum operating pressure	42 bar
AFZ opening pressure	≈ 0,2 bar
AFZ closing pressure	≈ 0,3 bar





BDVL

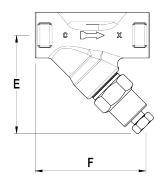


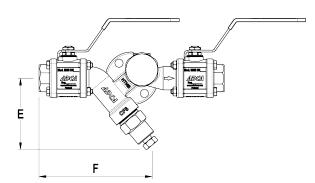


HVV

DIMENSIONS WHEN APPLYING BDV TO STEAM TRAPS AND UNIVERSAL CONNECTORS (mm)

		STEAM TRAP MODEL															
SIZE	BDV SIZE	DT	46	DT4	12/2	TH	132	ВМ	120	BN	132	CI	DV	UC	X41	СТ	S4U
	0.22	E	F	E	F	E	F	E	F	E	F	E	F	E	F	E	F
1/2" – DN 15	M22	83	94	83	94	83	94	83	94	83	94	83	94	83	102	94	148
3/4" – DN 20	M22	83	94	83	94	83	94	83	94	83	94	83	94	83	102	94	148
1" – DN 25	M22	90	100	90	100	90	100	90	100	90	100	90	100	83	108	_	_







We reserve the right to change the design and material of this product without notice



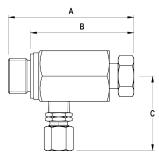


DIMENSIONS (mm) – BDV						
SIZE	Α	В	SW1	SW2	WEIGHT (kg)	
3/8"	61	50	24	17	0,16	
M22	60	48	30	17	0,205	

DIMENSIONS (mm) – BDVL								
SIZE	Α	В	С	SW1	SW2	WEIGHT (kg)		
3/8"	61	50	35,5	24	17	0,16		

DIMENSIONS (mm) – HVV							
SIZE	Α	В	SW1	SW2	WEIGHT (kg)		
3/8"	61	49	24	17	0,17		

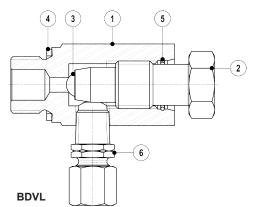
DIMENSIONS (mm) – AFZ						
SIZE	Α	В	SW1	WEIGHT (kg)		
3/8"	61	50	24	0,14		

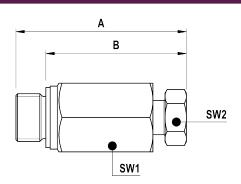


MATERIALS					
POS. Nº	DESIGNATION	MATERIAL			
1	Body	AISI 303 / 1.4301			
2	Valve screw	AISI 410 / 1.4301			
3	Ball valve	AISI 440C / 1.4125			
4	* Gasket	Stainless steel / Graphite; Copper / Stainless steel			
5	Retaining ring	Spring steel			
6	Compression fitting 1/8" x 6 mm	AISI 316 / 1.4401			
6.1	Compression fitting 1/4" x 8 mm	AISI 316 / 1.4401			
7	Spring	AISI 302 / 1.4310			
8	Ball retainer	AISI 303 / 1.4305			

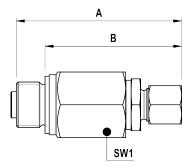
^{*} Not applicable in NPT version.

BDVL





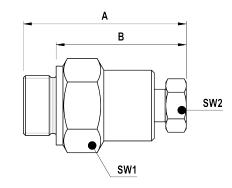
BDV / HVV

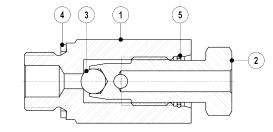


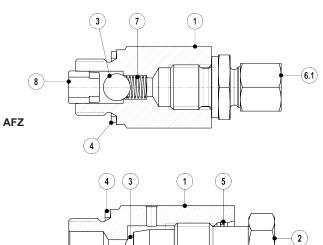
AFZ

BDV-M22

BDV







HVV

We reserve the right to change the design and material of this product without notice.