



BLOWDOWN / DEPRESSURIZATION AND VENT VALVES BDV, BDVL, HVV and AFZ

DESCRIPTION

The BDV, AFZ and HVV vent valves are designed to drain (blowdown) or vent (depressurize) pipework, steam traps, valves and others.

USE: BDV - Blowdown valves - Manual discharge of strainer screen contents and generally to be

used as a drain and/or depressurization valve. BDVL - Same as above, but also allows the discharge to be connected to a safe location.

HVV - Hand vent valves - Venting of float traps and generally to be used as a vent or

depressurization valve.

AFZ - Anti-freeze device - Automatic discharge of condensate from steam traps, valves, pipelines and others, to prevent the condensate

from freezing.

AVAILABLE

MODELS: BDV, BDVL, AFZ and HVV.

SIZES: 3/8" and M22.

NPT-M. **CONNECTIONS:**

ISO 228.

Metric fine pitch.

LIMITING CONDITIONS							
Body design conditions	PN 100						
TMO – Maximum operating temperature	400 °C						
PMO – Maximum operating pressure	42 bar						
AFZ opening pressure	≈ 0,2 bar						
AFZ closing pressure	≈ 0,3 bar						





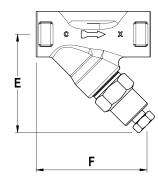
BDVL

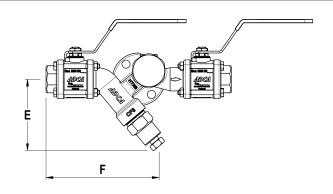




HVV

	DIMENSIONS WHEN APPLYING BDV TO STEAM TRAPS AND UNIVERSAL CONNECTORS (mm)																	
									STE	AM TR	AP MO	DEL						
	SIZE	BDV SIZE	DT	T46	DT4	42/2	TH	132	BN	120	BN	132	CI	DV	UC	X41	СТ	34U
		0.22	E	F	E	F	Е	F	E	F	E	F	E	F	E	F	E	F
	1/2" – DN 15	M22	83	94	83	94	83	94	83	94	83	94	83	94	83	102	94	148
	3/4" – DN 20	M22	83	94	83	94	83	94	83	94	83	94	83	94	83	102	94	148
	1" – DN 25	M22	90	100	90	100	90	100	90	100	90	100	90	100	83	108	_	_







We reserve the right to change the design and material of this product without notice



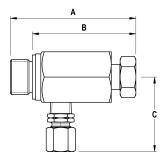


DIMENSIONS (mm) – BDV							
SIZE	Α	В	SW1	SW2	WEIGHT (kg)		
3/8"	61	50	24	17	0,16		
M22	60	48	30	17	0,205		

DIMENSIONS (mm) – BDVL									
SIZE	Α	В	С	SW1	SW2	WEIGHT (kg)			
3/8"	61	50	35,5	24	17	0,16			

DIMENSIONS (mm) – HVV							
SIZE	Α	В	SW1	SW2	WEIGHT (kg)		
3/8"	61	49	24	17	0,17		

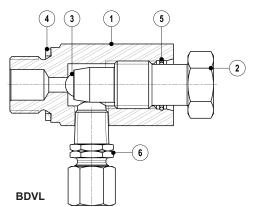
DIMENSIONS (mm) – AFZ							
SIZE	Α	В	SW1	WEIGHT (kg)			
3/8"	61	50	24	0,14			

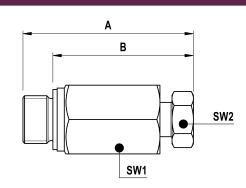


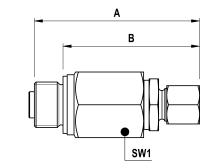
MATERIALS							
POS. N° DESIGNATION		MATERIAL					
1	Body	AISI 303 / 1.4301					
2	Valve screw	AISI 410 / 1.4301					
3	Ball valve	AISI 440C / 1.4125					
4	* Gasket	Stainless steel / Graphite; Copper / Stainless steel					
5	Retaining ring	Spring steel					
6	Compression fitting 1/8" x 6 mm	AISI 316 / 1.4401					
6.1	Compression fitting 1/4" x 8 mm	AISI 316 / 1.4401					
7	Spring	AISI 302 / 1.4310					
8	Ball retainer	AISI 303 / 1.4305					

^{*} Not applicable in NPT version.

BDVL



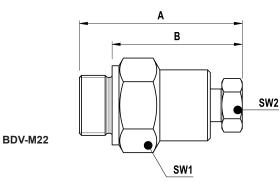


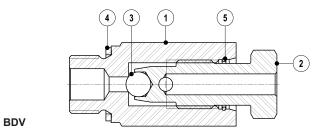


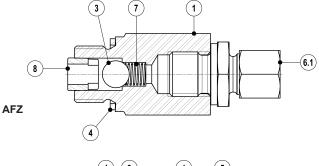
BDV / HVV

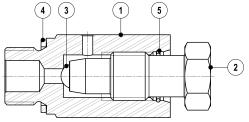
AFZ

HVV









We reserve the right to change the design and material of this product without notice.