







BALANCED PRESSURE THERMOSTATIC STEAM TRAPS TSS6A

DESCRIPTION

The ADCAPure TSS6A all stainless steel thermostatic steam traps and air vents are specifically designed for use in hygienic applications such as reactors, CIP/SIP, autoclaves, sterilizers and distribution lines in clean and pure steam systems.

Their small size makes them ideal for use with a wide variety of equipment.



Modulating discharge. Excellent air discharge. Simple and compact design.

STANDARD SURFACE FINISH

Internal wetted parts: ≤ 0,51 µm Ra – SF1.

External: $\leq 0.76 \, \mu m \, \text{Ra} - \text{SF3}$.

Other surface conditions see TIS.GIA – General information

ADCAPure.

Ultrasonic cleaning.

OPTIONS: Special designs on request.

USE: Saturated clean steam.

AVAILABLE

MODELS: TSS6A – horizontal inlet and outlet.

TSS6AI – horizontal inlet and vertical outlet. TSS6AO – vertical inlet and horizontal outlet.

SIZES: 1/2" and 3/4".

CONNECTIONS: ASME BPE clamp ferrules.

Others on request.

PACKAGING: Assembling and packaging in a clean room

certified according to ISO 14644-1.


The product is end capped and sealed with recyclable thermo-shrinkable plastic film, to

avoid contamination.

INSTALLATION: Installation with the safety clamp in the horizontal

position. See IMI - Installation and maintenance

instructions.



TSS6A



TSS6AI



TSS6AO

CE MARKING – GROUP 2 (PED – European Directive)					
PN 10 Category					

1/2" and 3/4"

LIMITING CONDITIONS *					
Maximum allowable pressure	10 bar				
Maximum allowable temperature	177 °C				
Maximum operating pressure	6 bar				
Maximum operating temperature	165 °C				

^{*} Other limits on request. Maximum operating conditions may be limited by the steam trap end connections due to normative restrictions.



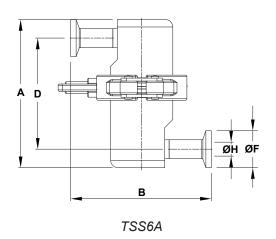
SEP

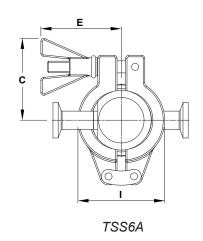


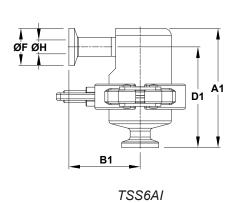


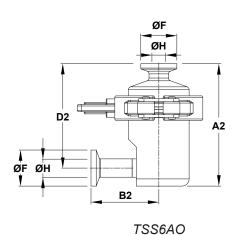
FLOW RATE CAPACITY (kg/h)										
DIFFERENTIAL PRESSURE (bar)										
MODEL	SIZE	0,2	0,3	0,5	1	1,5	2	3	4	6
TSS6A (A) *	1/2" and 3/4"	320	380	410	550	680	909	1081	1199	1403
TSS6A (B) *	1/2" and 3/4"	470	495	518	697	792	1026	1231	1436	1682

 $\textbf{A}-\text{Condensate discharge at 5 °C below saturation temperature.} \ \textbf{B}-\text{Cold water capacity around 20 °C.} \ ^*\text{Also valid for TSS6Al and TSS6AO.}$









DIMENSIONS – ASME BPE (mm)															
SIZE	Α	A1	A2	В	B1	B2	С	D	D1	D2	E	ØF	ØН	I	WGT. (kg)
1/2"	100	80,5	85	95	48	47	57,5	75	68	72,5	56,5	25	9,4	61	1,2
3/4"	100	80,5	85	95	48	47	57,5	75	68	72,5	56,5	25	15,8	61	1,2

MATERIALS							
POS. Nº	DESIGNATION	MATERIAL					
1	Body	AISI 316L / 1.4404					
2	Cover	AISI 316L / 1.4404					
3	* Thermostat	AISI 316L / 1.4404					
4	* Gasket	** Glass microsphere filled PTFE					
5	Safety clamp	AISI 316 / 1.4401					

^{*} Available spare parts. ** Others on request. Remark: FDA / USP Class VI seals certificate on request.

